BBH Municipal Fixed Income

BROWN == BROTHERS HARRIMAN

Fact Sheet | 2Q 2025

Portfolio Characteristics (As of06/30/2025)

	Rep	Benchmark
	Account	Index
Yield to Maturity	3.84%	3.55%
Effective Duration (years)	4.11	4.07

Top 10 Credits (As of 06/30/2025)

Total	22.3%
Salt Verde Financial Corporation	2.0%
Southern Company	2.1%
New Mexico Mortgage Finance Authority	2.1%
Los Angeles Department of Water & Power, CA	2.1%
Texas Municipal Gas Corporation II	2.1%
Houston Airport Enterprise, TX	2.2%
Illinois Housing Development Authority	2.2%
Texas Department of Housing and Community Affairs Single Family Mortgage Revenue Bonds	2.3%
Texas School Bond Guarantee Program	2.5%
South Carolina Mortgage Revenue Bonds	2.8%

Sector Distribution (As of 06/30/2025)

	Rep Account	Benchmark Index
Revenue	83.1%	66.3%
General Obligations	17.7%	30.5%
Pre-Refunded	0.0%	3.2%
Cash and Cash Equivalents	-0.8%	0.0%

Portfolio Managers



Gregory S. Steier

Principal
Head of Municipal Fixed Income
Portfolio Manager
32 Years of Investment Experience



Matthew Hyman

Managing Director Portfolio Manager 17 Years of Investment Experience

Tax Efficient

The Strategy seeks to protect investor's capital and generate attractive risk-adjusted returns. Tax conscious investors benefit from the Strategy's focus on generating competitive levels of income with a long-term, tax-aware approach in the municipal bond market.

Durable Credits

We seek bonds able to withstand severe stress scenarios without permanent impairment of principal or interest. Our research focuses on an issuer's durability, transparency, management, and structure.

Unique Valuation Focus

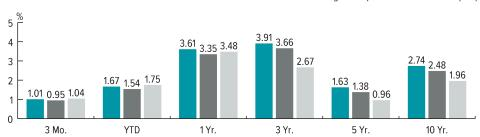
Our unique valuation framework attempts to ensure adequate levels of risk-adjusted returns for each investment. We aim to preserve capital against credit losses, promote discipline, limit biases toward pursuing high yields, and focus our analysts' research efforts.

Performance (As of 06/30/2025)

Total Returns

Average Annual Total Returns

■ Gross ■ Net ■ Bloomberg Municipal Index 1-10 Yr Blend (1-12)



Inception Date: 05/01/2002

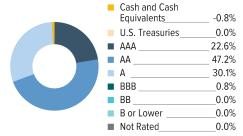
Returns of less than one year are not annualized.

Sources: BBH & Co. and Bloomberg

Net of fees return reflects the deduction of the maximum investment advisory fee.

Past performance does not guarantee future results.

Credit Quality (As of 06/30/2025)



Portfolio holdings and characteristics are of the Representative Account and are subject to change. Totals may not sum due to rounding.

Duration Distribution (As of 06/30/2025)

	Rep Account	Rep Account Benchmark Index	
< 1 Yr	15.1%	4.6%	
1 - 3 Yrs.	17.4%	31.6%	
3 - 5 Yrs.	30.0%	27.0%	
5 - 7 Yrs.	24.3%	24.1%	
7 - 10 Yrs.	11.9%	12.5%	
10 - 20 Yrs.	1.3%	0.2%	
20+ Yrs.	0.0%	0.0%	

BBH Municipal Fixed Income

Credit Quality letter ratings are provided by Standard and Poor's, Moody's, and Fitch and are presented as the higher of the three ratings. When a security is not rated by Standard & Poor's, Moody's, or Fitch, the highest credit ratings from DBRS and Kroll may be used. Absent a rating from these agencies, we may display Private Credit ratings, if permitted by the issuer, which could include ratings from Egan-Jones Ratings Co. Credit ratings reflect the credit quality of the underlying issues in the portfolio and not the portfolio itself. Credit rating exposure and composition are subject to change.

Issues with credit ratings of BBB or better are considered to be investment grade, with adequate capacity to meet financial commitments. Issues with credit ratings below BBB are considered speculative in nature and are vulnerable to the possibility of issuer failure or business interruption.

Duration is a measure of the portfolio's return sensitivity to changes in interest rates.

Yield to Maturity is the rate of return the portfolio would achieve if all purchased bonds and derivatives were held to maturity, assuming all coupon and principal payments are received as scheduled and reinvested at the same yield to maturity. This figure is subject to change and is not meant to represent the yield earned by any particular security. Yield to Maturity is before fees and expenses.

Yield to Worst is the lowest yield an investor can expect when there is optionality on the bond (i.e., call or put, etc.). Yield to Worst is before fees and expenses.

The Representative Account is managed with the same investment objectives and employs substantially the same investment philosophy and processes as the Strategy. Each investor's portfolio is individually managed and may vary from the information shown. The representative account may change from time to time.

The Bloomberg 1-10 Year Municipal Blend Index is a market value-weighted index which covers the short and intermediate components of the Bloomberg Municipal Bond Index -- an unmanaged, market value-weighted index which covers the U.S. investment-grade tax-exempt bond market.

"Bloomberg "" and the Bloomberg 1-10 Year Municipal Blend Index are service marks of Bloomberg Financial L.P. and its affiliates, including Bloomberg Index Services Limited ("BISL"), the administrator of the index (collectively, "Bloomberg") and have been licensed for use for certain purposes by Brown Brothers Harriman & Co (BBH). Bloomberg is not affiliated with BBH, and Bloomberg does not approve, endorse, review, or recommend the BBH Intermediate Municipal Bond Fund. Bloomberg does not guarantee the timeliness, accurateness, or completeness of any data or information relating to the fund.

Gross of fee performance results for this composite do not reflect the deduction of investment advisory fees. Net of fees performance results reflect the deduction of the maximum investment advisory fees. Returns include all dividends and interest, other income, realized and unrealized gain, are net of all brokerage commissions and execution costs. Performance calculated in U.S. dollars.

Risks

Investors should be able to withstand short-term fluctuations in the fixed income markets in return for potentially higher returns over the long term. The value of portfolios changes every day and can be affected by changes in interest rates, general market conditions, and other political, social, and economic developments.

Bond prices may be sensitive to changes in interest rates and a rise in interest rates can cause a decline in their prices. Investing in the bond market is subject to certain risks including market, interest-rate, issuer, maturity, call, credit, and inflation risk; investments may be worth more or less than the original cost when redeemed.

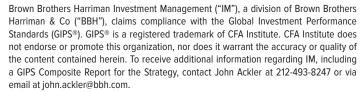
Income from municipal bonds may be subject to state and local taxes and, at times, the alternative minimum tax.

The Strategy invests in derivative investments, investments whose values depend on the performance of the underlying security, assets, interest rate, index, or currency and entail potentially higher volatility and risk of loss compared to traditional stock or bond investments.

Foreign investing involves special risks including currency risk, increased volatility, political risks, and differences in auditing and other financial standards.

As the Strategy's exposure in any one municipal revenue sector backed by revenues from similar types of projects increases, the Strategy will also become more sensitive to adverse economic, business, or political developments relevant to these projects.

There can be no assurance the Strategy will achieve its investment objectives.



The objective of our Municipal Fixed Income Strategy is to deliver excellent after-tax returns in excess of industry benchmarks through market cycles. The Composite includes all fully discretionary, fee-paying municipal fixed income accounts with an initial investment equal to or greater than \$5 million that are managed to an average duration of approximately 4.5 years. Portfolios that subsequently fall below \$4.5 million are excluded from the Composite.

Brown Brothers Harriman & Co. ("BBH") may be used to reference the company as a whole and/or its various subsidiaries generally. This material and any products or services may be issued or provided in multiple jurisdictions by duly authorized and regulated subsidiaries. This material is for general information and reference purposes only and does not constitute legal, tax or investment advice and is not intended as an offer to sell, or a solicitation to buy securities, services or investment products. Any reference to tax matters is not intended to be used, and may not be used, for purposes of avoiding penalties under the U.S. Internal Revenue Code, or other applicable tax regimes, or for promotion, marketing or recommendation to third parties. All information has been obtained from sources believed to be reliable, but accuracy is not guaranteed, and reliance should not be placed on the information presented. This material may not be reproduced, copied or transmitted, or any of the content disclosed to third parties, without the permission of BBH. All trademarks and service marks included are the property of BBH or their respective owners. © Brown Brothers Harriman & Co. 2024. All rights reserved.

